

Thank you for joining us!

Please visit our Revision Room. Safeguarding & Support and our Careers Advisor are also available – just down the corridor!

All slides from this evening will be emailed home later in the week!

We are looking forward to working with you this year!



The Academic Year

Careers Interviews- Start 16th September and run until December 12th 2024
Practice Interviews - Week beginning 14th October
Monday 21st October – Friday 8th November – Trial Exams 1 start (2 weeks) (Half-Term

28th October – 1st November)

24th October – Sixth Form Open Evening

2nd December - Assessment week.

11th December – Student Progress Report

12th December – Student Progress Evening 1

27th January – Trial Exams 2 start (3 weeks)

5th March – Year 11 Sixth Form Event

26th March – Student Progress Report

27th March – Student Progress Evening 2

May- GCSEs start

27th June 2025 - Prom





Behaviour

- No more than 30 Behaviour points
- No more than <u>6 detentions</u>
- No more than <u>3 S3's</u>
- No more than <u>2 Inclusions</u>
- No more than <u>1 S4</u>
- No exclusions



Step 0 (S Zeros)

Step 0s are issued with no consequence but used to track repeat behaviours e.g. Use of toilet pass, PE Kit, Signing Organiser 0 Behaviour Point

Step 1 (S1)

Verbal Warning & Reinforcing Expectations of Higham Lane Learner Values 1 Behaviour Point

Step 2 (S2)

Continued S1 Behaviours Homework Not
Handed In/ Lateness/Mobile Phone Confiscated
45 Minute Same Day Detention & Final Warning Issued
Subject Report for Students with Repeated Step 2 Sanctions in
One Subject Area

2 Behaviour Points

Step 3 (S3)

Continued Failure to Follow Teacher Instructions after S2 Issued - Mobile Phone Defiance

- Student immediately removed from lesson and placed in On Call Room for remainder of lesson
- Student placed in Reflection Room for following day or remainder of day, if appropriate + 45-minute detention

3

Behaviour Points

Step 4 (S4)

Dangerous/Violent/Sexual/Discriminatory Behaviour or Verbal Abuse towards staff

- Student immediately removed from lesson & parked in On Call Room or Reflection Room for remainder of the day
- Following investigation this could lead to Internal exclusion or suspension-PL/SLT to decide if any further actions are necessary
- If you are found in possession of a weapon, drugs or drug paraphemalia then it is extremely likely that you will be permanently excluded.

5 Behaviour Points



Attendance

- No less than 95% attendance
- No more than **10 lates** to morning registration or period 4.
- No truancy





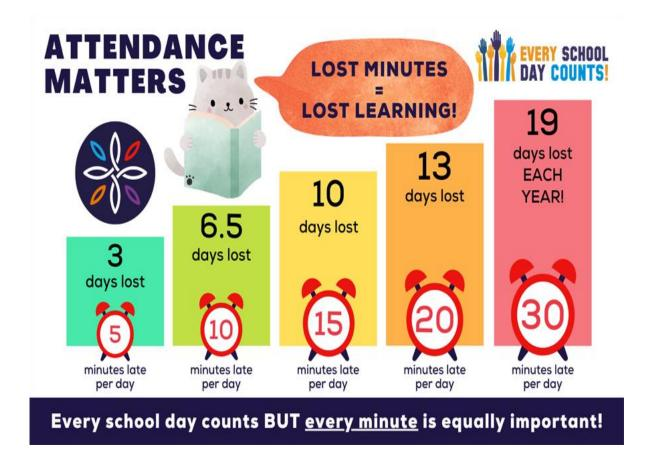
Revision sessions

 Attended and actively participated in at least 10 lunchtime or after school revision sessions during the autumn, spring or summer terms.

Punctuality & Attendance

8.35am -Be on School Site

8.40am- Main Gate Closes/Start to move to Line Up



Attendance Ladder





Holiday requests

- "Headteachers may not grant any leave of absence during term time unless there are exceptional circumstances".
- Holidays are not considered exceptional circumstances.

Any leave of absence requests will be dealt with individually, and absence can be granted under exceptional circumstances, holidays do not fall into this category. It is such an important year we want your son or daughter here as often as is possible.



Safeguarding

Principles

- Safeguard and promote the welfare of all students.
- Children who are safe and feel safe are better equipped to learn.
- Speak to a trusted adult.
- HLS help@highamlaneschool.co.uk

 Please visit our safeguarding stand this evening – help, advice, support and information.



PROBLEM? Whisper it!

If you have a problem or concern in school or at home, you can report it to a member of staff anonymously.

To: 07860 021 323

Type <u>HLS1</u> followed by a space and then your message.

When To Report...

You or a friend are being bullied

You are concerned for a student's welfare

A student, member of staff, or parent has behaved inappropriately

You need to talk to someone about a problem

Suggestion for changes or improvements in school

Report via SMS or visit:

https://swgfl.org.uk/whisper/hls1/







Safeguarding - Support and Signposting

- Samaritans provide a 24 hour listening service. Call 116123
- If you are 11-18, talk to someone today: 02476 641799 (8am to 8pm) or 0300 200 0011 (overnight) or download the Stay Alive app www.cwrise.com
- Papyrus Call 0800 068 41 41 Mon-Fri 10am-10pm, Weekends 2.00pm to 10.00pm and Bank Holidays 2.00-5.00pm. Text 07786 209 697
- https://www.kooth.com/
- https://www.meetoo.help

All of these support networks and more information can be found on the school website under 'Parents and Students' – the Health and Wellbeing Hub.



Family Information Service

 The Family Information Service provides free information to support families in Warwickshire with children and young people aged 0-25 regarding issues such as: childcare, SEND, help with finances and parenting support.

> Further information is available from <u>https://www.warwickshire.gov.uk/fis</u>





Higham Lane Sixth Form

Mr Tom Sears

Assistant Headteacher (Head of Sixth Form)

Higham Lane Sixth Form



- Excellence in teaching (strong progress and attainment)
- Excellence in pastoral support and enrichment opportunities (preparation for an ever-changing world)
- Excellence in advice and guidance (positive progression to post 18 pathway)

Higham Lane Sixth Form Results 2024

Average grade: B-

A*-A: 28.3% (National 27.8%)

A*-B: 58.5% (National 53.9%)

We are hoping to again be the highest performing state sixth form in North Warwickshire for A Levels.

Subjects Offered (to be confirmed)

Biology

Business

Chemistry

Computer Science

Criminology (vocational)

Economics

English Language

English Literature

Fine Art

Further Maths

Geography

Government and Politics

History

Law

Maths

Physical Education

Physics

Psychology

Sociology

What else do we offer?

- Leadership opportunities (e.g. Student Union)
- Extended Project Qualification
- Duke of Edinburgh Gold Award
- Charity events (e.g. Skydive!)
- Extra-curricular opportunities
- Medical society
- Post-18 Conference
- University trips
- Etc!

Destinations

Last year, 71% of our students went on to Higher Education, with a further 8% securing an apprenticeship

SIXTH FORM OPEN EVENING

Thursday 24th October 2024 5.30 pm till 8pm

- Information and application process
- Subject stalls talk to students and staff
- Post 18 careers convention universities and apprenticeship providers

Visit the Higham Lane Sixth Form website and social media for latest information




















It will all be worth it..!

Attendance is critical to GCSE success

The 'Missing Child, Missing Grades' Report (November 2023) found that poor attendance has a major impact on GCSE results:

- 78% of all children who were rarely absent (above 95%) in both years 10 and 11 passed at least 5 GCSEs including Eng and maths
- Just 5% of children who were severely absent (below 50%) in both years passed 5
 GCSEs including Eng & maths
- 54% of pupils who were persistently absent in Year 10 and then rarely absent in Year 11 passed at least 5 GCSEs including English and maths, compared to 36% of pupils who were persistently absent in both years.



Attendance is critical to GCSE success

- Jenny misses a day from school because she has a bit of a cold.
- During that day she misses 5 lessons.
- **P1** Maths: practising Algebra where the questions practised account for 16 marks. This section turns up on Paper 1.
- P2 History: work on a 16 mark question on a topic that is in the exam on Crime and Punishment
- P3 English: Macbeth revision 'Power and Control' essay 40 marks
- **P4** Science: key revision on atoms and particles, working on 2X 6 mark questions
- P5 Sociology: 12 mark question evaluating whether prison is an effective measure of social control
- A potential 96 marks lost in GCSE success!
- It is crucial that if students miss any lesson for whatever reason, they catch up on any work missed.



Supporting your child at school

- Mentorship
- Success Group
- Subject intervention
- Catch up and revision classes there will be clashes unfortunately!
- Progress check interviews with senior staff
- Motivational and Information Assemblies
- Student Progress Reports & Student Progress Evenings
- Higham Lane School Loyalty Card
- Revision guides and useful websites

Supporting your child at school: Mentorship

- A targeted group of students will be mentored by our Learning Mentor.
- Regular meetings to discuss progress, concerns and revision strategies
- Clear link between attendance and achievement
- Mentorship is also undertaken by co-tutors



Supporting your child at school: Success Group

- Aimed at students who we are confident will achieve but who may need some extra support or encouragement!
- Based on current progress
- 6- 8 week programme, different groups of students at three points during the year
- Linked to rewards
- Maximum of 30 boys and 30 girls



Support at school: Loyalty Card

- Aimed at encouraging attendance at revision classes
- Students need to attend a minimum of 10 lunchtime or after school revision classes from the point at which is launched in order to qualify for the prom
- If students attend more than 10 classes, for every additional 10 classes they attend, they will qualify for either:-
- £5 off their prom ticket or;
- a £5 Love to Shop voucher if they are not attending the prom.
- up to a maximum of £10 per student.
- Teachers sign the loyalty card to show attendance



Revision
Guides and
Useful
Websites –
visit HLS
website/
teaching
and
learning



REVISION GUIDES AND USEFUL WEBSITES

(The awarding body, course title and course code are shown in brackets)

ART AND PHOTOGRAPHY

(OCR GCSE (9-1) FINE ART: J171) (OCR GCSE (9-1) PHOTOGRAPHY J173)

Qualification Materials:

www.ocr.org.uk/Images/220463-specification-accredited-gcse-art-and-design-j170-j176.pdf

Websites:

www.bbc.co.uk/schools/gcsebitesize/art/

www.studentartquide.com

www.pinterest.co.uk

www.illustrationweb.com

http://visualarts.britishcouncil.org/collection/artists

www.gac.culture.gov.uk/places browser.aspx

N.B. Teachers will refer to exemplar portfolios throughout the year to support with assessment objectives. More are available to look at upon students' request.

BUSINESS (Edexcel GCSE Business) 1BS0







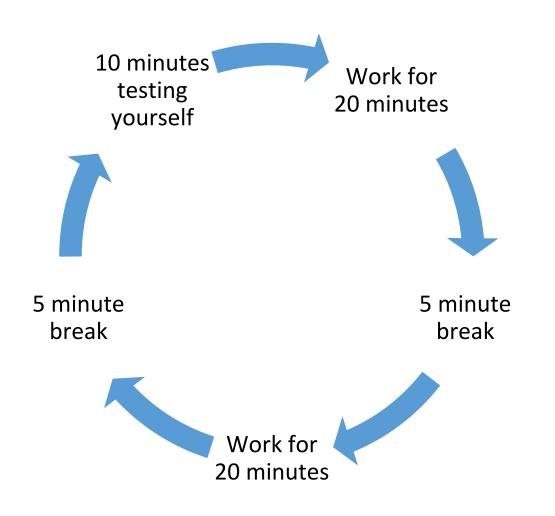
Trial exams 1: 7 weeks to go! Monday 21st October – Friday 8th November – 6 weeks to go!

- Does your child have a quiet place to study?
 Does this need to be in your eyeline?! Keep distractions such as phones and X-Box to a minimum!
- Buy sets of cue cards, plastic wallets, folders, box files, keep books/folders separate to revision notes
- 3. Create a revision timetable: build up slowly, start now, avoid pressure points!
- 4. Manage and motivate: stress levels, diet, rest breaks, rewards: study-life balance is key to success.

REVISION TIMETABLE

	Monday	Tuesday	Wednesday	Thursday	Friday	Saturday	Sunday
9am-10am							
10am-11am							
11am-12pm							
12pm-1pm							
1pm-2pm							
2pm-3pm							
3pm-4pm							
4pm-5pm							
5pm-6pm							
6pm-7pm							
							G-2 E

Revision timetable – getting organised is key



Work for 40 minutes

• 10 minute break

10 minutes testing yourself



If it's not working, change it!

- Is your child having enough breaks?
- Is your child planning revision when it's not the best time for them?
- Is your child leaving the hardest/least favourite subjects to the end of the week when their motivation levels are waning now?

- Is your child simply procrastinating?!
- Which revision strategies will work best?
- Does your child have topic lists from subject teachers to get started with for the trial exams?

Active revision

Spaced practice: small amounts of time, build up slowly and 'chunk' material into small amounts to begin learning and revising.

Retrieval practice: Look-Cover-Write Check, practice tests, quizzes, flashcards all designed to test memory skills and learn knowledge.

Elaboration: ask questions, find patterns or differences.

Interleaving: switch between topics to mix revision up.

Concrete examples: use model and exemplar responses – annotate and imitate these.

Dual coding: visuals to represent information to learn.





Spaced Practice




Spaced Practice



HOW TO DO IT

Start planning early for exams, and set aside a little bit of time every day. Five hours spread out over two weeks is better than the same five hours all at once.



















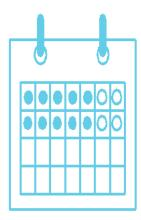

















HOW TO DO IT

Review information from each class, but not immediately after class.



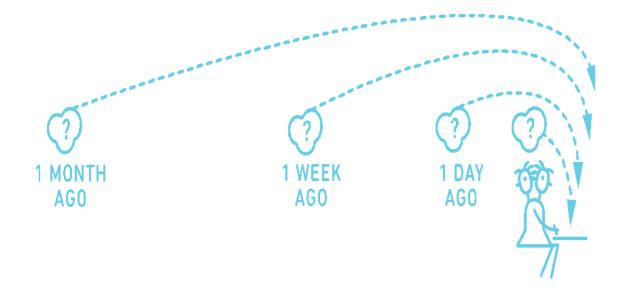
Spaced Practice



Spaced Practice


HOW TO DOIT

After you review information from the most recent class, make sure to go back and study important older information to keep it fresh.



HOLDON

This may seem difficult and you may forget some information from day to day, but this is actually a good thing! This forces you to retrieve information from memory.



Retrieval Practice



Retrieval Practice

HOW TO DO IT

Put away your class materials, and write or sketch everything you know. Be as thorough as possible. Then, check your class materials for accuracy and important points you missed.




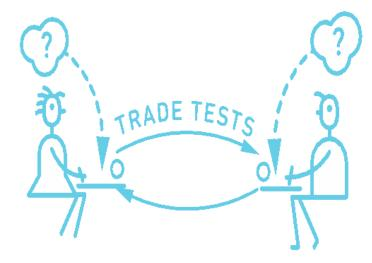




HOW TO DO IT

Take as many practice tests as you can get your hands on. If you don't have ready-made tests, try making your own and trading with a friend who has done the same.

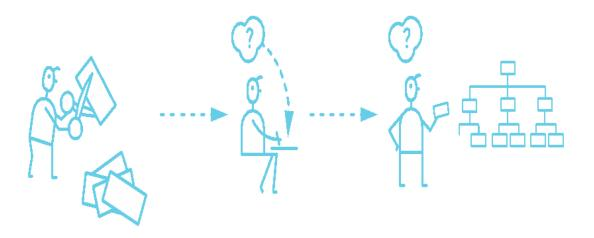






HOW TO DO IT


You can also make flashcards. Just make sure you practice recalling the information on them, and go beyond definitions by thinking of links between ideas.





HOLD ON!

Retrieval practice works best when you go back to check your class materials for accuracy afterward.




Retrieval Practice



Retrieval Practice

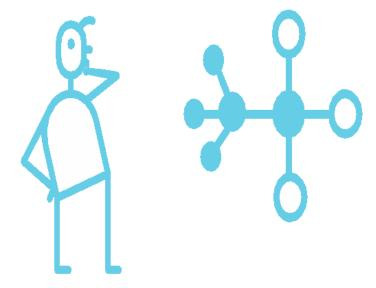
HOLD ON!

Retrieval is hard! If you're struggling, identify the things you've missed from your class materials, and work your way up to recalling it on your own with the class materials closed.



HOLD ON!

Don't only recall words and definitions. Make sure to recall main ideas, how things are related or different from one another, and new examples.




Elaboration



Elaboration

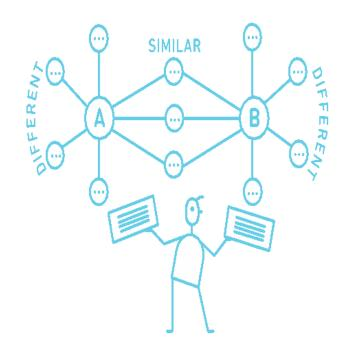
HOW TO DO IT

Ask yourself questions while you are studying about how things work and why, and then find the answers in your class materials and discuss them with your classmates.



HOW TO DOIT

As you elaborate, make connections between different ideas to explain how they work together. Take two ideas and think of ways they are similar and different.



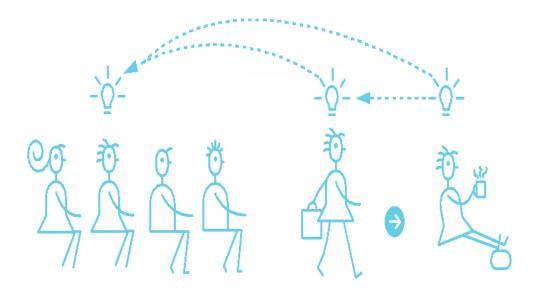
Elaboration



Elaboration



Describe how the ideas you are studying apply to your own experiences or memories. As you go through your day, make connections to the ideas you are learning in class.



HOLD ON!

Make sure the way you are explaining and describing an idea is accurate. Don't overextend the elaborations, and always check your class materials or ask your teacher.





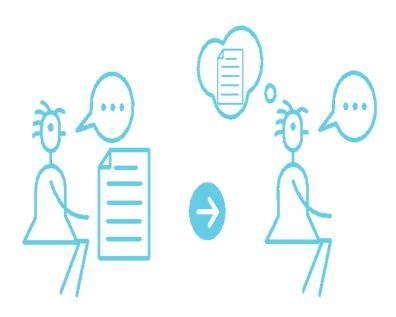
Elaboration



Interleaving

HOLD ON!

Work your way up so that you can describe and explain without looking at your class materials.





HOW TO DO IT

Switch between ideas during a study session. Don't study one idea for too long.

TOPIC

A



TOPIC

B



TOPIC

C





Interleaving



Interleaving



HOW TO DO IT

Go back over the ideas again in different orders to strengthen your understanding.



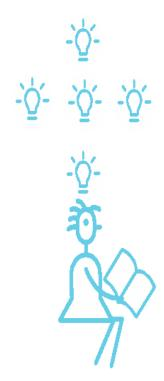
HOW TO DO IT

Make links between different ideas as you switch between them.














HOLD ON!

While it's good to switch between ideas, don't switch too often, or spend too little time on any one idea; you need to make sure you understand them.





HOLD ON!


Interleaving will feel harder than studying the same thing for a long time. But don't worry - this is actually helpful to your learning!





HOW TO DO IT

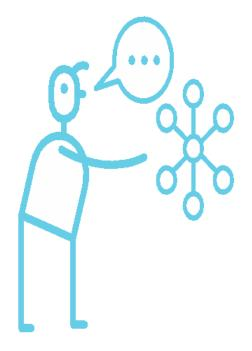
Look at your class materials and find visuals. Look over the visuals and compare to the words.





HOW TO DO IT


Look at visuals, and explain in your own words what they mean.





HOW TO DO IT


Look at your class materials and find visuals. Look over the visuals and compare to the words.



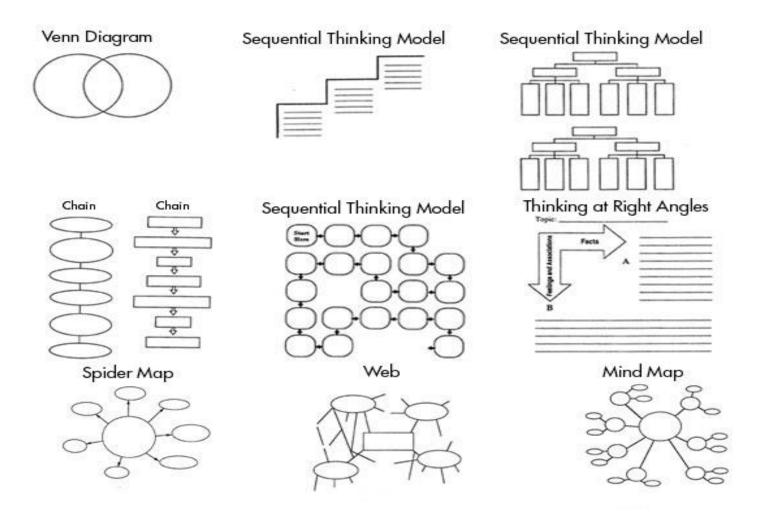


HOW TO DO IT

Look at visuals, and explain in your own words what they mean.



Examples of Visual/Graphic Organisers





Use time effectively for revision

1. Quizzing. Good old fashioned quizzing is an ideal vehicle to get students self-testing, which is proven to be a robust revision strategy, so that students can calibrate their knowledge and remembering. There are various types of quizzes, of course, such as short answer quizzing, multiple choice or mix, with different question types for different purposes.



Use time effectively for revision

2. Just a minute'. 'Just a Minute' takes the classic radio game and adapts it to almost any topic, text, or examination revision term. Put simply, students have to talk for a minute on the given term/topic – no pauses, no hesitations. Slips or repetitions or micro pauses lose a 'life' – three strikes and you're out. If you can elaborate on a topic and explain it well, you have retrieved it from memory – a good revision act – as well as likely consolidating it too. If you are supporting your son/daughter, use the script/revision notes to test them on what they are saying to you in the minute.



Use time effectively for revision

- 3. **Prepare to teach**. Similar to 'Just a minute', this strategy involves the idea of your son/daughter to teach you (!) or a peer a topic from their revision. It enables students to elaborate on their knowledge. Even expecting your son/daughter to teach you can have a positive impact in helping them to ensure their notes and what they say is organised and meaningful!
- 4. **Past questions**. Students need to practise examination questions, over and over, well spaced over time. The effect of exploring worked examples or exam answers, as well as writing their own, helps students process, practice and refine their revision to meet the parameters of exam success.



Coursework/controlled assessments preparation and deadlines

MUSIC

- Controlled assessment 1 (solo performance and free style composition) Deadline: October half term for any re-submissions
- Students can attend after school catch up in MU1 for support before this deadline.
- Controlled assessment 2: (ensemble performance and set brief composition) Deadline: 6th December for first submissions
- February half term is the deadline for any re-submissions of CA2. Final deadline.

DRAMA

- For Drama GCSE the Devising written coursework (20%) should be completely finished by December. The Concept proforma 10% (directing notes that accompany their performance to an examiner) will be completed by the end of March.
- Students can attend on Mondays after school for help with any coursework.



Coursework/controlled assessments preparation and deadlines

GCSE PE

- AEP (coursework) deadline
 13th December
- Video footage of practical offsite activities deadline 7th February
- Competitive log for all 3
 practical activities deadline
 14th February

Engineering, Food Technology and VCERT Business

 Please look out for email communication from these subject leaders and students will also write key dates in their Organisers.



Working together to support your child – active revision for success!

- Plan coursework and controlled assessment deadlines asap
 don't leave it until the last minute!
- Look through exercise books/folders, continual assessments will show strengths and next steps.
- Wealth of resources from teachers: past papers, exemplar responses, shared exam criteria on shared areas, Google Classroom, in their exercise books and folders
- Encourage attendance to revision classes
- Begin making revision at home part of the working week revision timetable to create habits and routines
- Encourage your child to seek help where required.
- Contact subject teachers/SLs for further help if required.












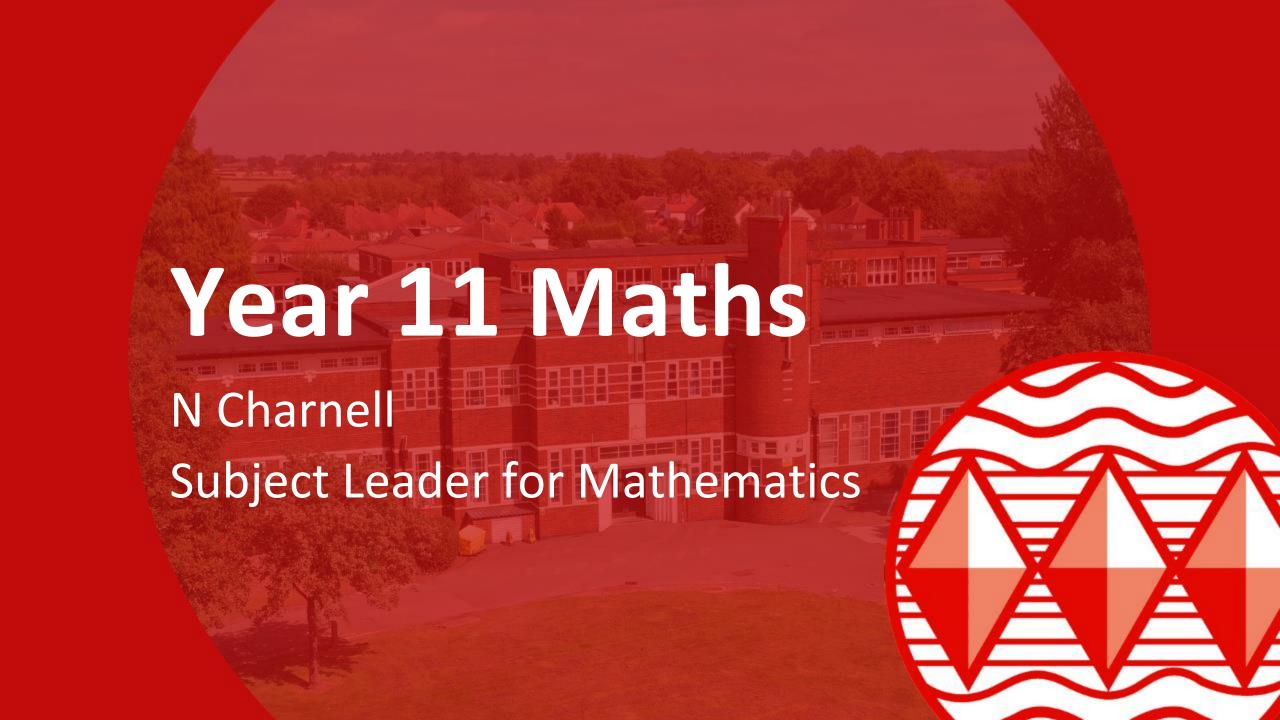








It will all be worth it..!

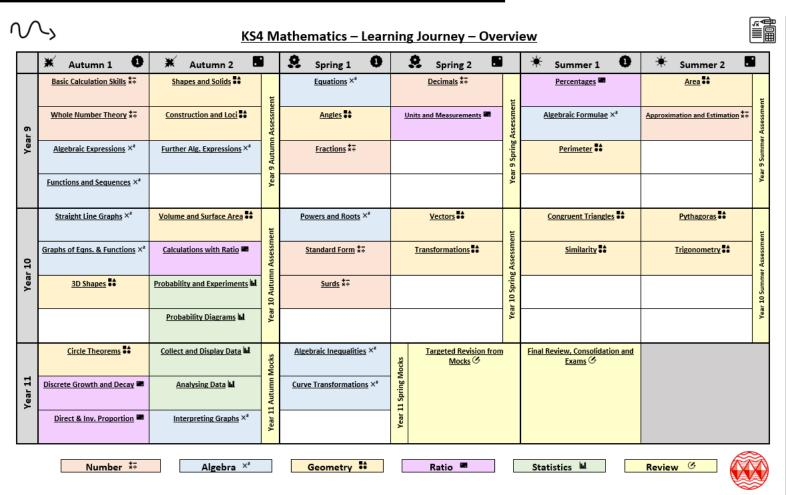


GCSE Mathematics – Curriculum Plan

Initially, students will work through the Year 11 Scheme of Learning to complete the course content.

Their knowledge of topics covered whilst in Years 9 and 10 will be assessed through starter tasks and gaps will be identified and addressed.

A tailored dedicated programme of revision will be delivered in the remainder of the Spring and Summer term to enable your son/daughter to maximise their potential using feedback from their trial exams.



The Maths department will also be offering catch-up sessions during the course of the year. More information to follow via Maths teachers and on Google Classroom.



GCSE Mathematics – Learn More, Do More

Excellent progress in Maths is developed through regular practise and resilience to overcome those barriers in understanding.

How to learn and revise maths



Learn/Revise a Skill strategies

- Lessons
- Video clips Dr Frost/Maths
 Genie/Corbett Maths
- Revision Guides/Knowledge
 Organisers/MyMaths lessons

Practise the skill strategies

- Dr Frost Maths
- Maths Genie Graded Exam Questions
- Practise Questions on Corbett Maths
- MyMaths tasks and booster packs

'Mathematicians aren't people who find maths easy. They're people who enjoy how hard it is'



Using Online Resources to support learning from home

How will <u>Google Classroom</u> be used to enhance Teaching and Learning in Maths?

Students will be invited to join their class on **Google Classroom** so that class teachers are able to

- Share Home Learning resources and deadlines
- Share additional resources such as online videos that will support your son/daughter's progress
- Provide **targeted intervention** for your son/daughter if they are struggling with a particular topic.

How will MyMaths be used to enhance Teaching and Learning in Maths?

MyMaths is an online learning platform containing interactive lessons and homework tasks for all KS4 topics.

- Students receive homework set by their teacher.
- Students can access **interactive lessons** for each topic.
- Students can complete **Booster Packs** of additional practice at the level they are currently working towards.

How will <u>Dr Frost Maths</u> be used to enhance Teaching and Learning in Maths?

Dr Frost Maths is an online learning platform that will enable the Maths department to provide detailed feedback to each student.

- Students receive **homework** set by their teacher.
- Students can access videos, key skills and practise by topic.
- Teachers receive question by question **analysis**, can see student's working out and can provide individual **feedback** alongside whole class feedback.

Students will receive their own individual logins to each of these online platforms in September, as well as detailed instructions on how to access and use them.

Students are encouraged to familiarise themselves with the features of these platforms and use the revision and review functionality to improve their skills.











Essential top tips – what can students do to improve?

Structure revision programme provided by school


Home Learning

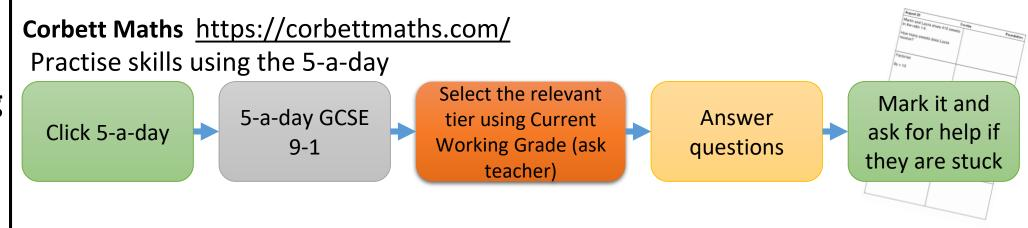
Year 10
Revision
Higher Tier
Booklet

New Journal of topics to ledy run propers for your opcoming.

When the American Mills |
1 Mystel with a rev Wesheeley Insultance Mills |
1 Mystel with a rev Wesheeley Insultance Mills |
1 Mystel with a rev Wesheeley Insultance Mills |
1 Mystel with a rev Wesheeley Insultance Mills |
1 Mystel with a rev Wesheeley Insultance Mills |
1 Mystel with a rev Wesheeley Insultance Mills |
1 Mystel with a rev Wesheeley Insultance Mills |
1 Mystel with a rev Wesheeley Insultance Mills |
1 Mystel with a rev Wesheeley Insultance Mills |
1 Mystel with a rev Wesheeley Insultance Mills |
1 Mystel with a rev Wesheeley Insultance Mills |
1 Mystel with a rev Wesheeley Insultance Mills |
1 Mystel with a rev Wesheeley Insultance Mills |
1 Mystel with a rev Wesheeley Insultance Mills |
1 Mystel with a rev Wesheeley Insultance Mills |
1 Mystel with a rev Wesheeley Insultance Mills |
1 Mystel with a rev Wesheeley Insultance Mills |
1 Mystel with a rev Wesheeley Insultance Mills |
1 Mystel with a rev Wesheeley Insultance Mills |
1 Mystel with a rev Wesheeley Insultance Mills |
1 Mystel with a rev Wesheeley Insultance Mills |
1 Mystel with a rev Wesheeley Insultance Mills |
1 Mystel with a rev Wesheeley Insultance Mills |
1 Mystel with a rev Wesheeley Insultance Mills |
1 Mystel with a rev Wesheeley Mills |
1 Mystel with a rev We

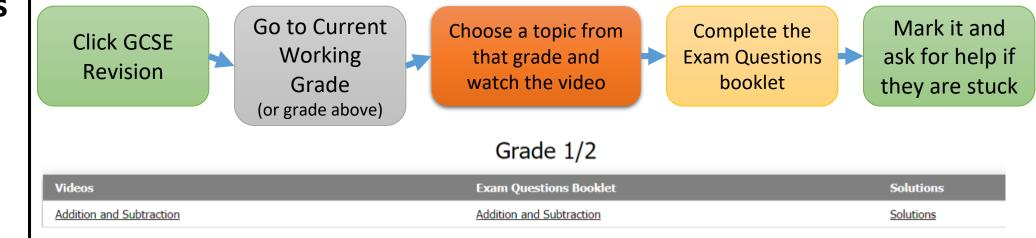
Exam Papers





Maths Genie https://www.mathsgenie.co.uk/

Use the Exam Questions by topic booklets to fill gaps in knowledge at Current Working Grade or Grade above





Essential top tips

Tiered Entry – not decided until after Year 11 Spring Trial Exams

- Foundation Grades 5, 4, 3, 2, 1
- Higher Grades 9, 8, 7, 6, 5, 4

Three exam papers

- 1h 30mins each and 100 marks each
- One Non-Calculator paper
- Two Calculator papers

Maths Intervention

- Your son's/daughter's progress is monitored closely by their Maths teacher
- 'Intervention' groups to be set up each term to support underachieving students. These will be reviewed after each assessment point.

The Dual Plus/Dual Set

Students in the 'Dual Plus group' – 112/MaC are studying GCSE Maths, GCSE Statistics and Level 2 Further Maths. They will sit all their examinations at the end of Year 11.

Students in the 'Dual Set' - 111/MaC are studying GCSE Maths and GCSE Statistics concurrently and will sit all of their examinations at the end of Year 11.

Students in both classes will sit a GCSE Statistics trial exam in the Spring Term exam window.

GCSE Statistics:

2 Calculator exams (1 hour 30 mins)

Level 2 Further Maths:

2 Calculator Exams (1 hour 45 mins)



Essential top tips

Success in Maths – How you can help your son/daughter?

Students need to come fully equipped to lessons – they need to practise with the equipment they'll have in the exam.

Key learning time is wasted if students are not properly equipped.

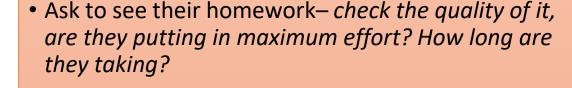
Students must have:

- Pen, pencil, ruler, purple pen
- Protractor, pair of compasses
- Scientific calculator

CASIO fx-83GT CW CASIO fx-85GT CW

CASIO fx-991 CW

 For students likely to take A-Level Maths



- Are there any topics they are struggling with? What are they doing about it? Have they spoken to their teacher? Have they watched a video?
- Support their revision prior to tests and assessments— do they have a revision list? Have they looked on MyMaths or Dr Frost to practise?
- Ensure they are doing maths practice are they doing the Corbett maths 5 a day or Maths Genie videos?







KS4 French – Curriculum Plan

Students will receive a **bespoke program** of study tailored to continue **developing** their **language skills** and **cultural awareness** in line with the demand of the GCSE exams.

Students will continue to be accompanied and supported to develop their knowledge of French. They will revisit and deepen their understanding of French grammar and their knowledge of the francophone world.

Their knowledge of topics covered whilst in Years 9 and 10 will be assessed through starter tasks and gaps will be identified and addressed.

A tailored dedicated programme of revision will be delivered in the remainder of the Summer term to enable your son/daughter to maximise their potential using feedback from their trial exams.

Year 11 Scheme of Learning

Autumn: Work and ambitions

Spring: World wide issues

Differentiated course
(Foundation / Higher) in line with students' abilities.

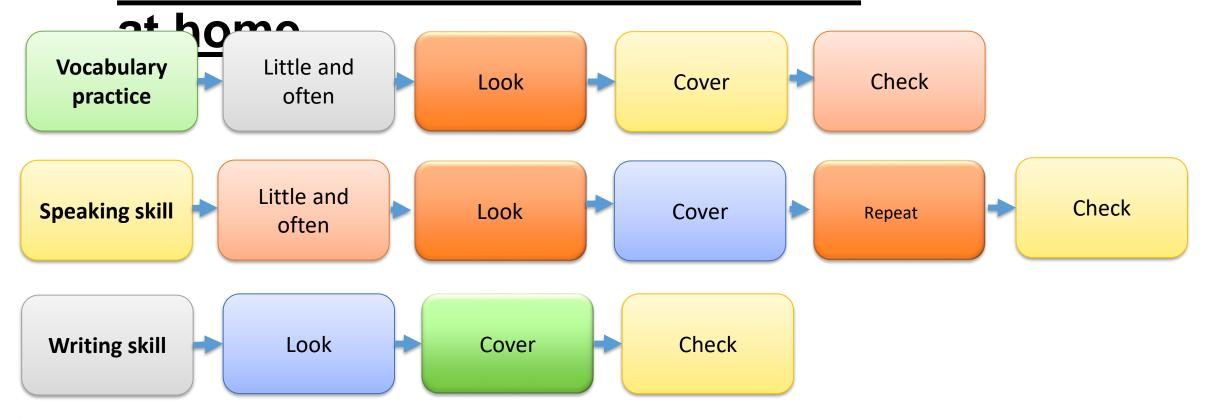


KS4 French – Learn More, Do More

Excellent progress in French is developed through regular practise and resilience to overcome those barriers in understanding.

'Linguists aren't people who find languages easy. They're people who enjoy how hard it is'

How to Learn and Revise French





<u>Using Online Resources to Support Learning</u>

How will <u>Google Classroom / Class Charts</u> be used to enhance Teaching and Learning in French?

Students will be invited to join their class on **Google Classroom** so that class teachers are able to:

- Share Home Learning resources and deadlines
- Share additional resources such as online videos and useful websites that will support your son/daughter's progress

Students and parents/carers are also invited to download **Class Charts** so that they can check what homework has been set.



Equipment

Key Information

Students need to come fully equipped lessons.

Collins French School Dictionary

Students must have:

- Pen, pencil, ruler, purple pen, glue stick.
- Mini white board pen and rubber
- If possible, a small school French dictionary

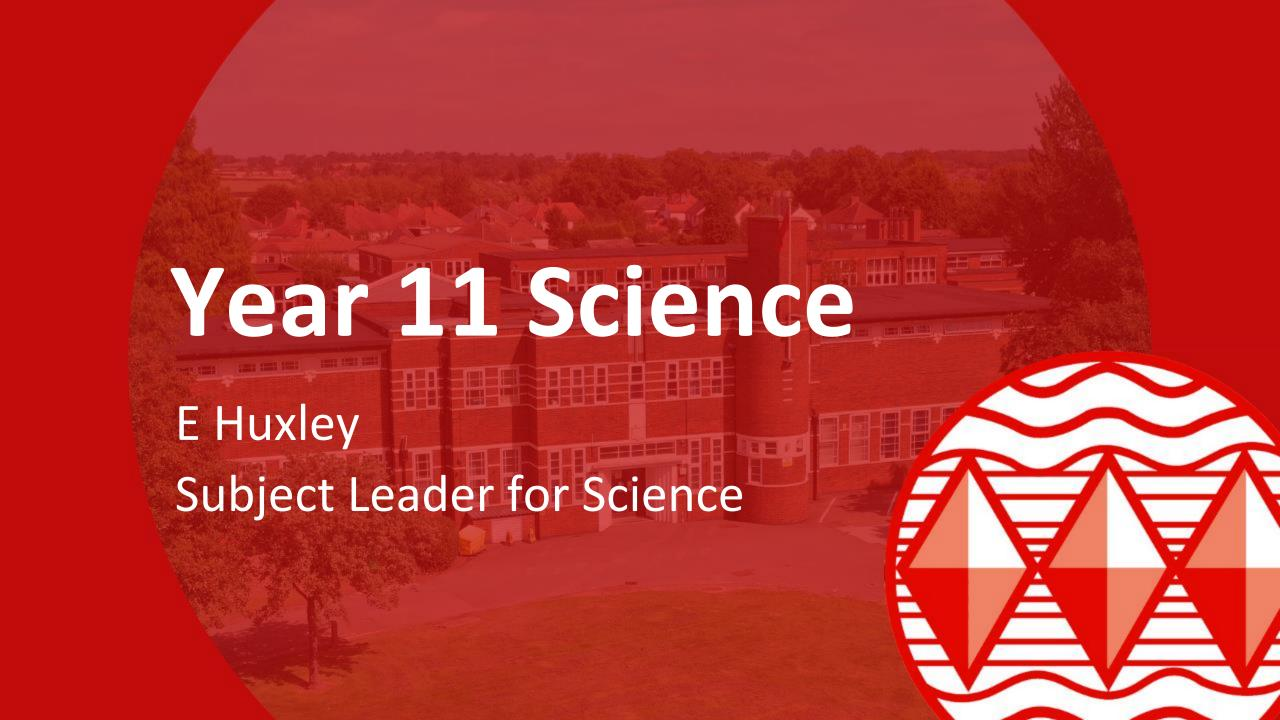
French sets

- Your son's/daughter's progress is monitored closely by their French teacher
- The French groups are **reviewed** each term to ensure that each student is making the appropriate progress in line with their ability.

Success in French – How you can help your child?

- Are there any topics they are struggling with? What are they doing about it?
- Ensure they are learning vocabulary each week *Little and often.*
- Ask to see their homework check the quality of it, are they putting in maximum effort? How long are they taking?
- Support their revision prior to end of topic tests – Do they revise from their Knowledge Organiser? Do they do revision little and often.





Science qualifications

- Awarding body AQA
- GCSE Combined Science Trilogy (equivalent to 2 GCSEs)
- GCSE BiologyGCSE Chemistry
- **GCSE Physics**

Single Sciences (equivalent to 3 GCSEs)

Both the Single Science and Combined Science routes allow access to all Science A-level and degree level courses



GCSE Science content

- Two areas are assessed through exam papers:-
- ➤ The key ideas and concepts of Biology, Chemistry and Physics
- ➤ Working scientifically
- Practical skills will also be assessed through exam papers. This will comprise 15% of the GCSEs
- 8 key practical tasks that students will complete per GCSE (16 for Combined Science; 24 for Single Sciences)
- 15% of marks will be based on maths skills.
- 17 Physics equations students must be able to recall and apply in the Foundation and Higher tier papers



Year 11 Science topics

Biology	Chemistry	Physics
Ecology	Quantitative calculations Using resources	Electricity Magnetism and electromagnets
_		

Once the topics are complete the students will be revising in Science lessons.



Google classroom

Students will need to join the Google classroom set-up by each of their Science teachers, 3 in total. Class codes shared with students at the start of term.

- Quizzes
- Video tutorials
- Revision resources and checklists
- Links to BBC Bitesize and other useful websites
- All homework will be set on Class charts



Support

- Personalised Follow On Tasks based on exam question performance in mid and end of topic assessments
- Home learning booklets that focus on exam question practice for each topic and model answers.
- Targeted intervention sessions for students who are underachieving.
- Revision classes at lunchtimes and afterschool.



Support

GCSE Science Revision Guides and work book

- Knowledge organisers
- Seneca learning website
- How to Revise Student Guide [Share point: Science/Revision Tips (KS3 & KS4)]
- GCSE Biology resources [Share point: Science/AQA Biology]
- GCSE Chemistry resources [Share point: Science/AQA Chemistry]
- GCSE Physics resources [Share point: Science/AQA





GCSE English Language: 2 exams

Component 1: 1 hour and 45 minutes examination:

- Section A: respond to a Literature reading and Creative prose text through structured questions – 20%
- **Section B**: Prose writing: descriptive, imaginative writing task **20**%

Component 2: 2 hour examination:

- **Section A**: 19th and 21st century Non-Fiction reading texts respond to structured questions **30**%
- **Section B**: 30% Transactional, persuasive, discursive writing, 2 tasks **30%**



GCSE English Literature: 2 exams

Component 1: 2 hours

- Section A: 'Macbeth' 2 essay questions
- Section B: Anthology poetry 2 essay questions (18 poems)

Component 2: 2 hours and 30 minutes

- Section A: 'An Inspector Calls' 1 essay
- Section B: 'A Christmas Carol' 1 essay
- Section C: Unseen Poems 2 essays



Setting in English

- H/Ha equal top sets (sets 1 and 2 mixed)
- M/Ma/Mb equal mid sets (sets 3 and 4 mixed)
- **S** support set

ONE TIER entry:

(no foundation/higher papers)



Objectives for the year ahead:

- ✓ Fill in any knowledge gaps/ address any misconceptions
- ✓ Build writing stamina 7 ½ hours of exams!
- ✓ Perfect exam technique (learn Top Tips, practice responses and improve writing speed)
- ✓ Confidence with crafting: writing needs to <u>accurate</u> AND also employ techniques



A VERY busy year ahead! The TWO GCSEs:

WEEK:	DATE AND NUMBER OF LESSONS	LANGUAGE x5 lessons fortnight	LANGUAGE Home Learning/ Revision	LITERATURE x4 lessons fortnight	LITERATURE Home Learning/ Revision	ORANGE BOOK ASSESSMENT
1. A 2. B 3. A 4. B 6. B		Welcome PPT Rapid Recall: SPaG/sentence crafting Comp 1 Exam Practice		Welcome PPT An Inspector Calls Revision Quotation Recall An Inspector Calls Revision		An Inspector Calls essay 1
7. A	14.10.24 (Band 1 x4 Band 2 x5	 Rapid Recall: SPaG and sentence crafting Component 1 Exam Practice 		 Quotation Recall An Inspector Calls Revision 		An Inspector Calls essay 2
8.	21.10.24 (Friday Inset) Band 1 x4 Band 2 x3	 Rapid Recall: SPaG/ sentence crafting Comp 1 Exam Practice 		 Quotation Recall Anthology Poetry exam response practice 		
OCTOBER HAI F TERM						

OCTOBER HALF TERM

The Secret of our Students' Success at HLS. Advice from Year 11:

- 1. Be ready for lessons! Be prepared for the essays to avoid a retake!
- 2. Re-read each of the set texts at least 3 times to really know them.
- 3. Create **your own revision materials** such as quotation cue cards/revision posters / timelines.
- **4.** Learn and apply the Top Tips for each of the questions on the Language exams. This is the markscheme!
- 5. Complete LOTS of exam practice questions (Lang and Lit) give these in to be looked at.
- 6. Ensure that you do 15-20 minutes of English Language or Literature revision every day 15-20 minutes makes a BIG difference to knowledge retention and improving confidence with writing responses.
- 7. Attend the after-school revision classes on offer.








Success =

- ✓ 100% commitment at all times starting TODAY!
- **✓ Take responsibility** for your learning:
 - Complete all home learning tasks in preparation for ORANGE BOOK Assessments
 - Actively use revision materials to enhance subject knowledge e.g. make mindmaps/posters etc from Revision guides
 - Learn your quotations for Literature books and poems
 - Ensure that you are on EXPERT on your literature texts
 - Attend revision sessions
 - Work hard EVERY lesson and act on advice.
- ✓ If you are struggling, seek help sooner rather than later.
- ✓ Revise for each mock exam/assessment: APPLY the TOP TIPS that your teacher shares with you and complete practice papers.
- ✓ Get organised **NOW** labelled folders for notes/revision materials





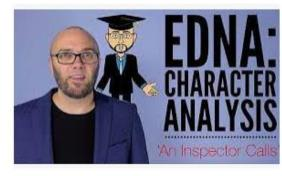
So many resources out there to keep revision interesting:






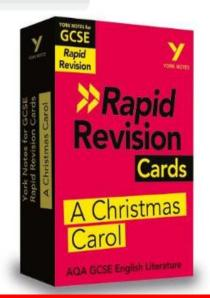






Mr Bruff - YouTube youtube.com










CPG revision guides offer reminder:

The following revision guides can be purchased as a bundle (not individually):


- An Inspector Calls
- Macbeth
- A Christmas Carol
- Eduqas Anthology Poetry


If you would like to purchase these CGP Revision Guides and the Language workbook please pay £13.00 (RRP £26.00). Email coming home soon.

All guides will be distributed to students the week after the ParentPay closing date.















Thank you for joining us!

Please visit our Revision Room, Safeguarding and Careers support is also available – just down the corridor!

We are looking forward to working with you this year!

All slides from this evening will be emailed home later in the week!

Have a safe journey home!

